WEEK NO. 37
CPRPPD

C I T Y O F P O R T L A N D

09/30/2013

P O L I C E B U R E A U

REPORTED PART 1 CRIMES IN PORTLAND
FOR THE WEEK OF 09-08-2013 THRU 09-14-2013

PT 1 CRIME	PREVIOUS WEEK 09-01-13 09-07-13	CURRENT WEEK 09-08-13 09-14-13	CURRENT YTD DAILY AVG	LAST YTD DAILY AVG	CURRENT YTD TOTAL	LAST YTD TOTAL	# CHG YTD	% CHG YTD
MURDER	0	0	0.03	0.09	8	22	-14	-64%
RAPE	3	4	0.60	0.59	154	152	+2	+1%
ROBBERY	17	19	2.44	2.67	627	686	-59	-9%
AGGR ASLT	33	32	4.92	5.33	1265	1371	-106	-8%
BURGLARY								
RESIDENT	58	40	6.45	8.32	1657	2137	-480	-22%
NON-RESDN	38	33	4.60	4.28	1181	1100	+81	+7%
LARCENY								
SHOPLIFT	83	83	11.63	11.06	2988	2842	+146	+5%
FROM AUTO	146	135	21.54	27.07	5537	6958	-1421	-20%
OTHER LAR	210	221	26.58	23.83	6832	6125	+707	+12%
AUTO THFT	65	53	8.82	9.30	2267	2391	-124	-5%
ARSON	1	1	0.47	0.70	121	179	-58	-32%
TOTAL	654	621	88.08	93.24	22637	23963	-1326	-6%

INFORMATION SOURCE: PPDS CRIME DATA FILE. REPORT USES 'REPORTED DATE' FOR TIME PLACEMENT OF CRIME.

YEAR-TO-DATE STATISTICS ARE UPDATED TO INCLUDE THOSE CRIMES WHICH WERE REPORTED SINCE 1/1/13 (OR 1/1/12) BUT WERE NOT PROCESSED UNTIL AFTER THE WEEKLY STATISTICS WERE OBTAINED.

YEAR-TO-DATE DAILY AVERAGE IS THE YTD TOTAL DIVIDED BY THE NUMBER OF DAYS FROM THE BEGINNING OF THE YEAR THRU THE END OF THE CURRENT WEEK.

'% CHANGE' IS COMPUTED BY THE FORMULA:
(CURRENT YTD TOTAL - LAST YTD TOTAL) / LAST YTD TOTAL X 100

PORTLAND POLICE BUREAU
STRATEGIC SERVICES DIVISION
1111 SW 2ND AVE., RM 1552
PORTLAND OR 97204-3232

Portland Police Bureau: Citywide Week 37 Reported Statistics

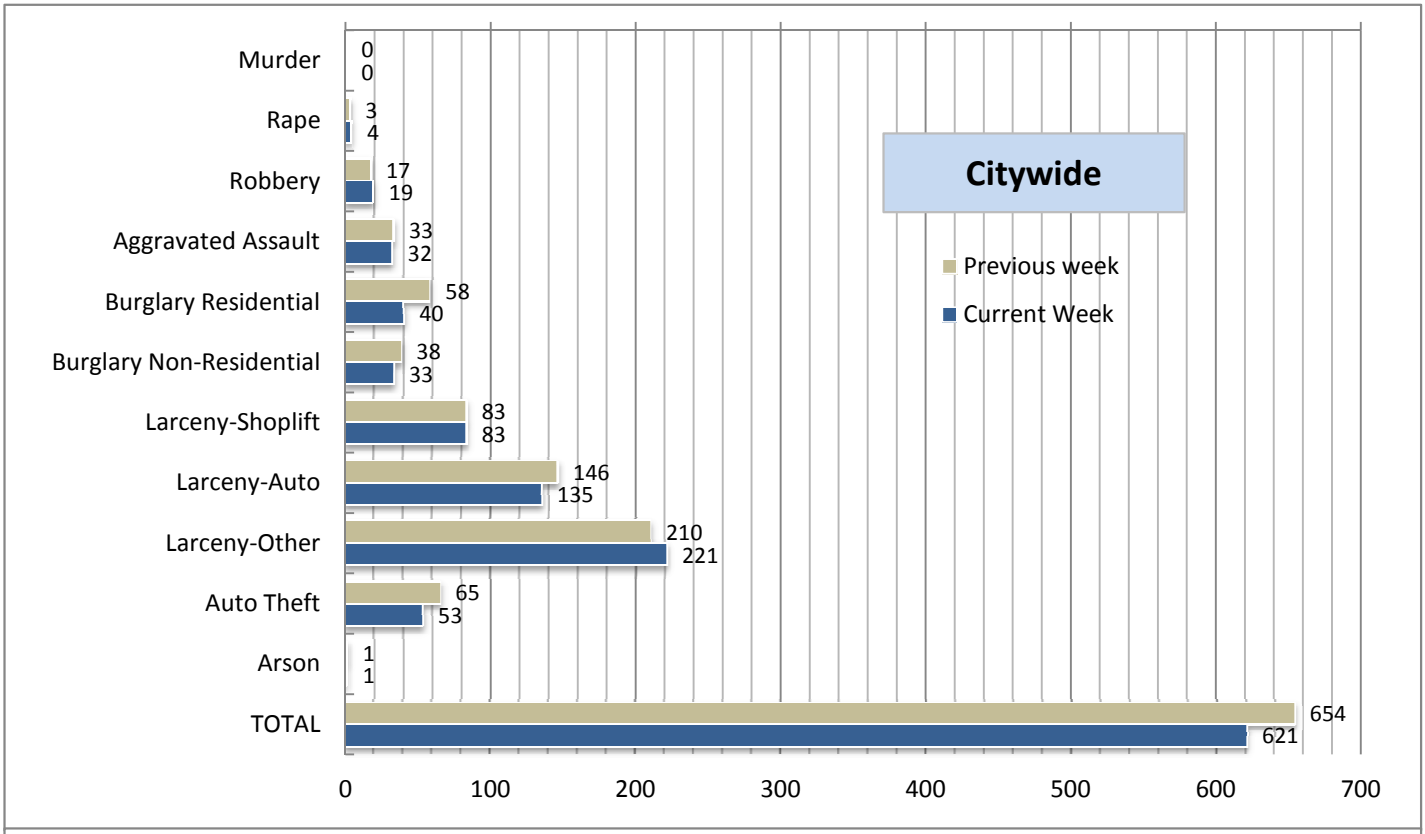

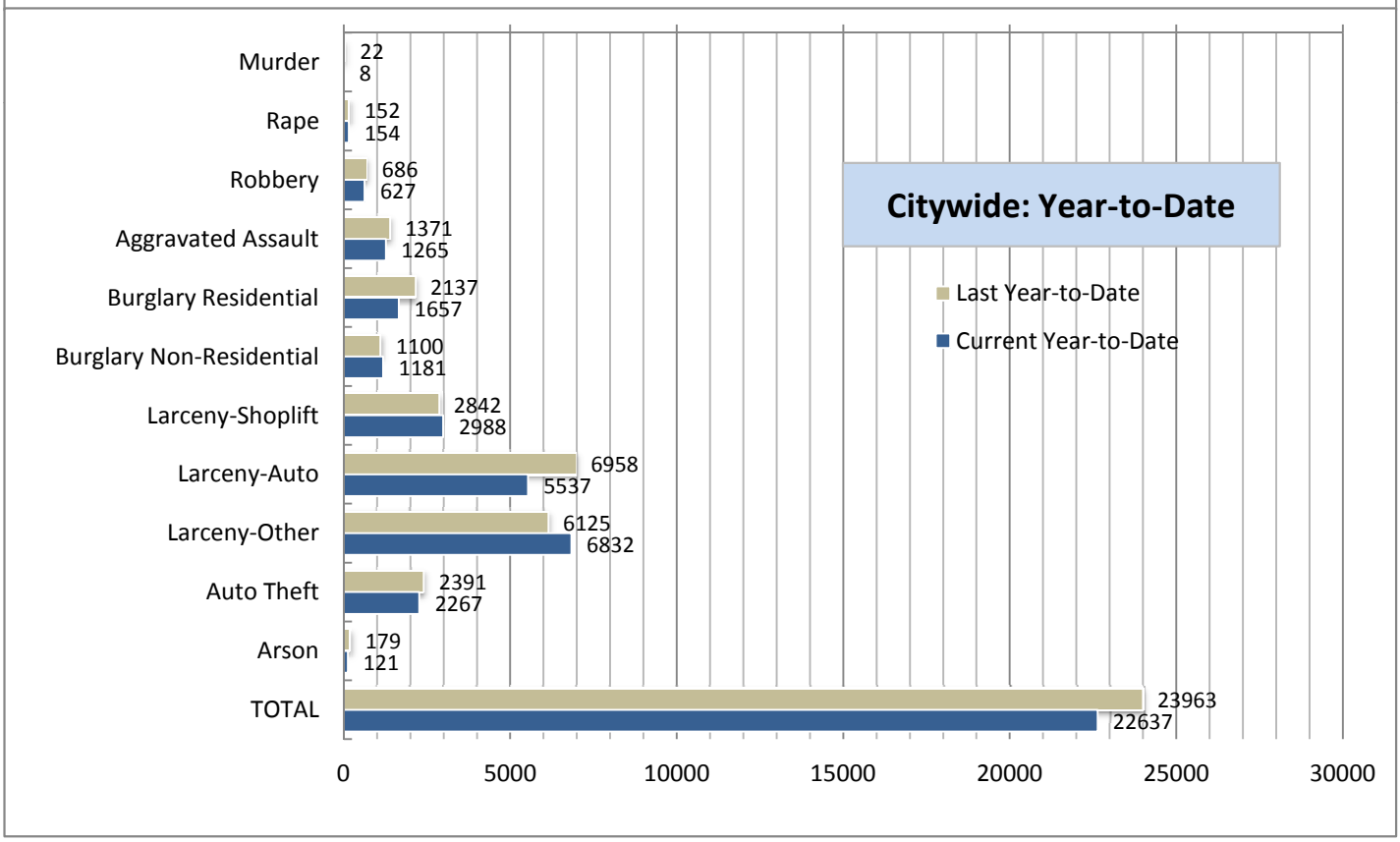

Previous Week: 09-01-13 to 09-07-13
Current Week: 09-08-13 to 09-14-13
Year-to-Date: January 1 to September 14

WEEK NO. 37
CPRPPD

C I T Y O F P O R T L A N D 09/30/2013

P O L I C E B U R E A U

REPORTED PART 1 CRIMES IN CENTRAL PRECINCT
FOR THE WEEK OF 09-08-2013 THRU 09-14-2013

PT 1 CRIME	PREVIOUS WEEK 09-01-13 09-07-13	CURRENT WEEK 09-08-13 09-14-13	CURRENT YTD DAILY AVG	LAST YTD DAILY AVG	CURRENT YTD TOTAL	LAST YTD TOTAL	# CHG YTD	% CHG YTD
HOMICIDE	0	0	0.00	0.02	1	6	-5	-83%
RAPE	1	0	0.14	0.15	37	38	-1	-3%
ROBBERY	5	6	0.60	0.63	154	163	-9	-6%
AGGR ASLT	15	8	1.18	1.32	304	339	-35	-10%
BURGLARY								
RESIDENT	13	9	1.30	1.84	334	472	-138	-29%
NON-RESDN	11	8	1.44	1.36	371	349	+22	+6%
LARCENY								
SHOPLIFT	25	22	2.49	2.64	640	678	-38	-6%
FROM AUTO	56	56	8.21	10.72	2111	2754	-643	-23%
OTHER LAR	70	98	9.83	8.57	2527	2202	+325	+15%
AUTO THFT	14	9	1.97	2.18	507	561	-54	-10%
ARSON	0	0	0.10	0.27	26	69	-43	-62%
TOTAL	210	216	27.28	29.69	7012	7631	-619	-8%

INFORMATION SOURCE: PPDS CRIME DATA FILE. REPORT USES 'REPORTED DATE' FOR TIME PLACEMENT OF CRIME. CASES ARE INCLUDED IF THE LOCATION OF OCCURRENCE IS IN CENTRAL PRECINCT.

YEAR-TO-DATE STATISTICS ARE UPDATED TO INCLUDE THOSE CRIMES WHICH WERE REPORTED SINCE 1/1/13 (OR 1/1/12) BUT WERE NOT PROCESSED UNTIL AFTER THE WEEKLY STATISTICS WERE OBTAINED.

YEAR-TO-DATE DAILY AVERAGE IS THE YTD TOTAL DIVIDED BY THE NUMBER OF DAYS FROM THE BEGINNING OF THE YEAR THRU THE END OF THE CURRENT WEEK.

TOTALS FOR ALL 3 PRECINCTS MAY DIFFER FROM CITY-WIDE TOTALS DUE TO SOME OFFENSES HAVING AN UNKNOWN LOCATION.

'% CHANGE' IS COMPUTED BY THE FORMULA:
(CURRENT YTD TOTAL - LAST YTD TOTAL) / LAST YTD TOTAL X 100

Portland Police Bureau: Central Precinct Week 37 Reported Statistics

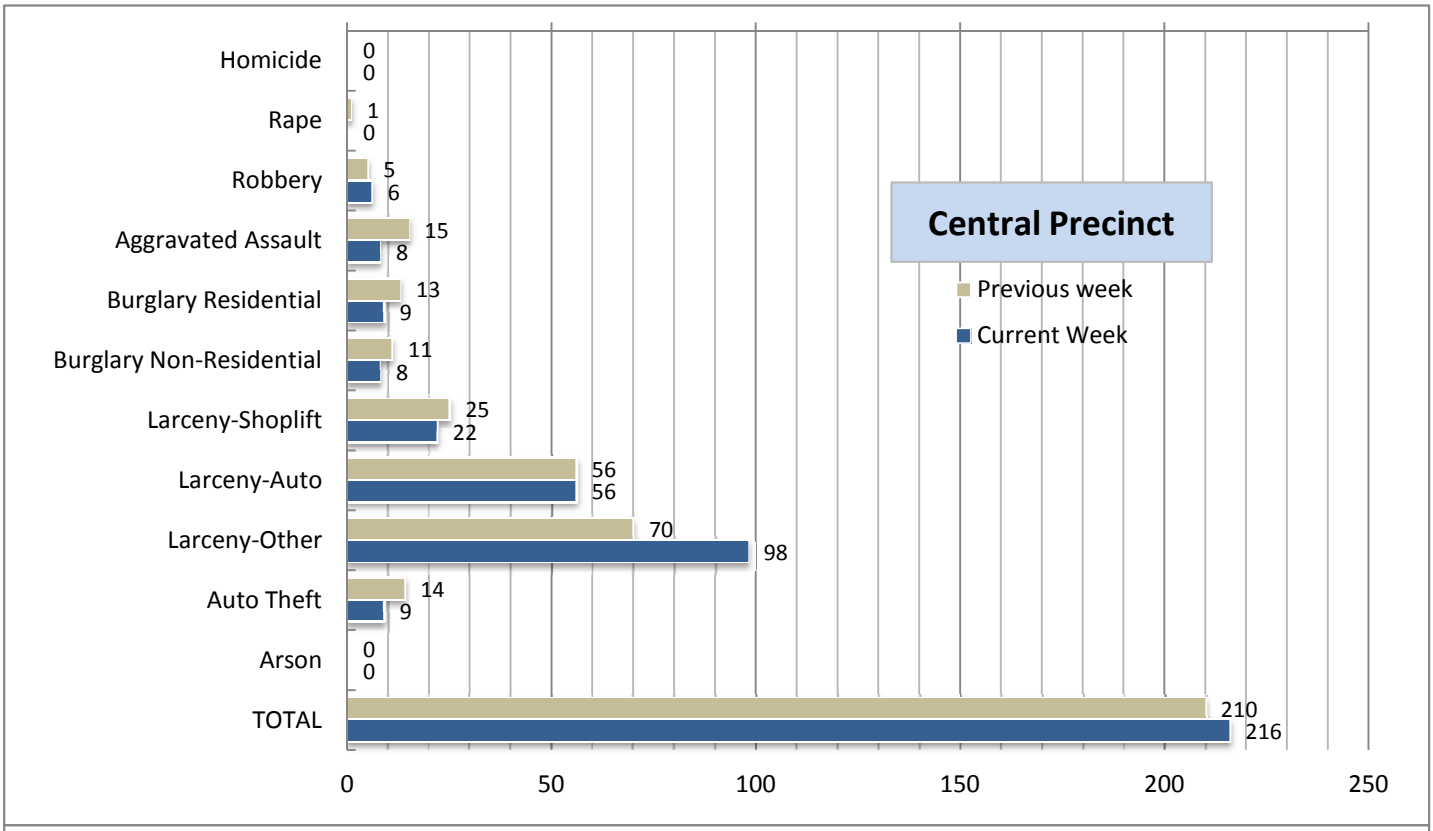

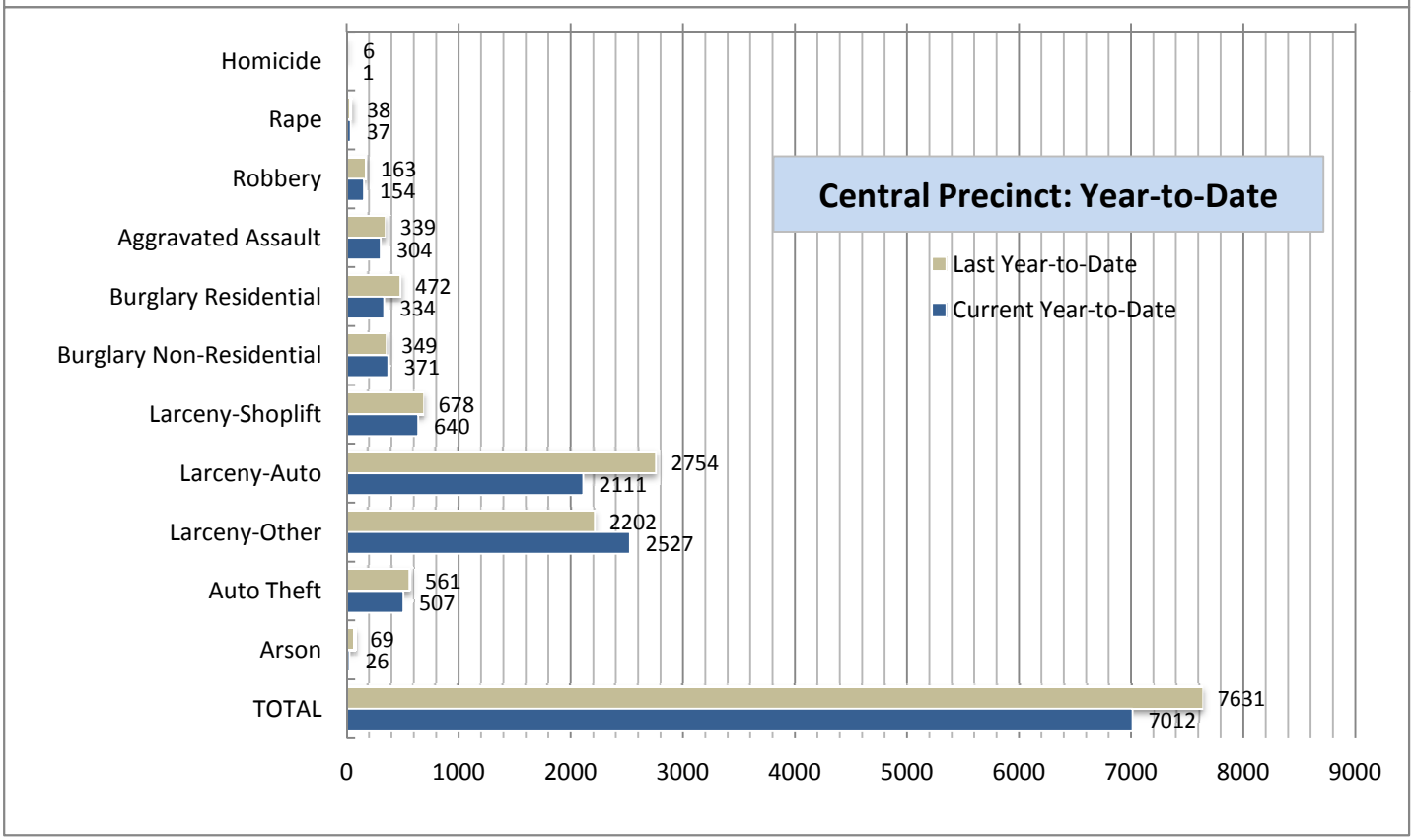

Previous Week: 09-01-13 to 09-07-13
Current Week: 09-08-13 to 09-14-13
Year-to-Date: January 1 to September 14

WEEK NO. 37
CPRPPD

C I T Y O F P O R T L A N D 09/30/2013

P O L I C E B U R E A U

REPORTED PART 1 CRIMES IN EAST PRECINCT
FOR THE WEEK OF 09-08-2013 THRU 09-14-2013

PT 1 CRIME	PREVIOUS WEEK 09-01-13 09-07-13	CURRENT WEEK 09-08-13 09-14-13	CURRENT YTD DAILY AVG	LAST YTD DAILY AVG	CURRENT YTD TOTAL	LAST YTD TOTAL	# CHG YTD	% CHG YTD
HOMICIDE	0	0	0.01	0.03	2	8	-6	-75%
RAPE	0	1	0.22	0.20	56	52	+4	+8%
ROBBERY	7	4	0.95	1.05	244	270	-26	-10%
AGGR ASLT	11	16	2.05	2.14	527	549	-22	-4%
BURGLARY								
RESIDENT	35	15	3.12	4.04	801	1037	-236	-23%
NON-RESDN	10	12	1.68	1.54	433	395	+38	+10%
LARCENY								
SHOPLIFT	30	34	5.65	4.42	1452	1135	+317	+28%
FROM AUTO	43	38	6.51	7.32	1673	1881	-208	-11%
OTHER LAR	72	54	8.12	7.33	2088	1885	+203	+11%
AUTO THFT	32	26	3.65	3.96	939	1019	-80	-8%
ARSON	1	0	0.21	0.25	54	64	-10	-16%
TOTAL	241	200	32.18	32.28	8269	8295	-26	+0%

INFORMATION SOURCE: PPDS CRIME DATA FILE. REPORT USES 'REPORTED DATE' FOR TIME PLACEMENT OF CRIME. CASES ARE INCLUDED IF THE LOCATION OF OCCURRENCE IS IN EAST PRECINCT.

YEAR-TO-DATE STATISTICS ARE UPDATED TO INCLUDE THOSE CRIMES WHICH WERE REPORTED SINCE 1/1/13 (OR 1/1/12) BUT WERE NOT PROCESSED UNTIL AFTER THE WEEKLY STATISTICS WERE OBTAINED.

YEAR-TO-DATE DAILY AVERAGE IS THE YTD TOTAL DIVIDED BY THE NUMBER OF DAYS FROM THE BEGINNING OF THE YEAR THRU THE END OF THE CURRENT WEEK.

TOTALS FOR ALL 3 PRECINCTS MAY DIFFER FROM CITY-WIDE TOTALS DUE TO SOME OFFENSES HAVING AN UNKNOWN LOCATION.

'% CHANGE' IS COMPUTED BY THE FORMULA:
(CURRENT YTD TOTAL - LAST YTD TOTAL) / LAST YTD TOTAL X 100

Portland Police Bureau: East Precinct Week 37 Reported Statistics

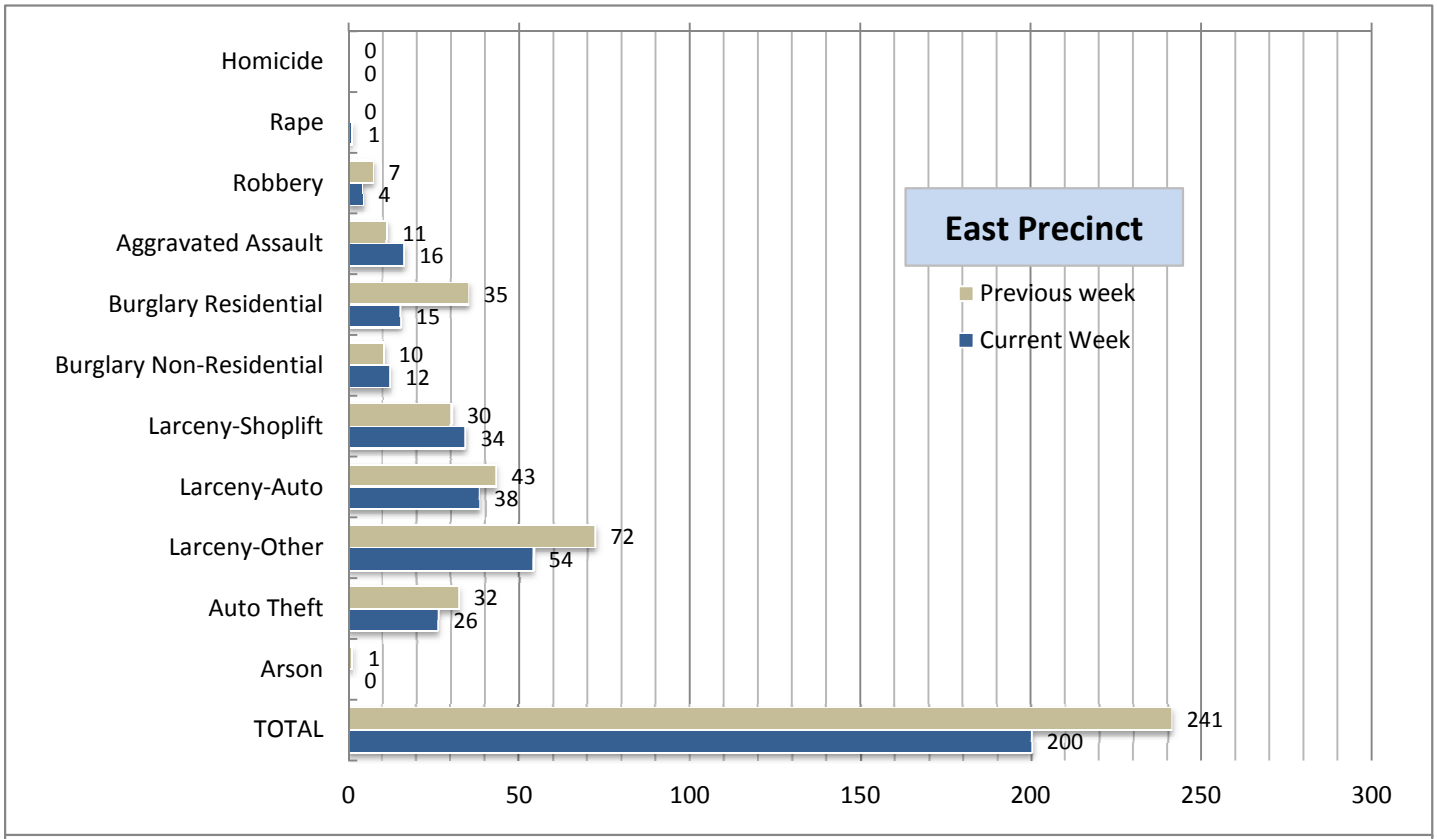

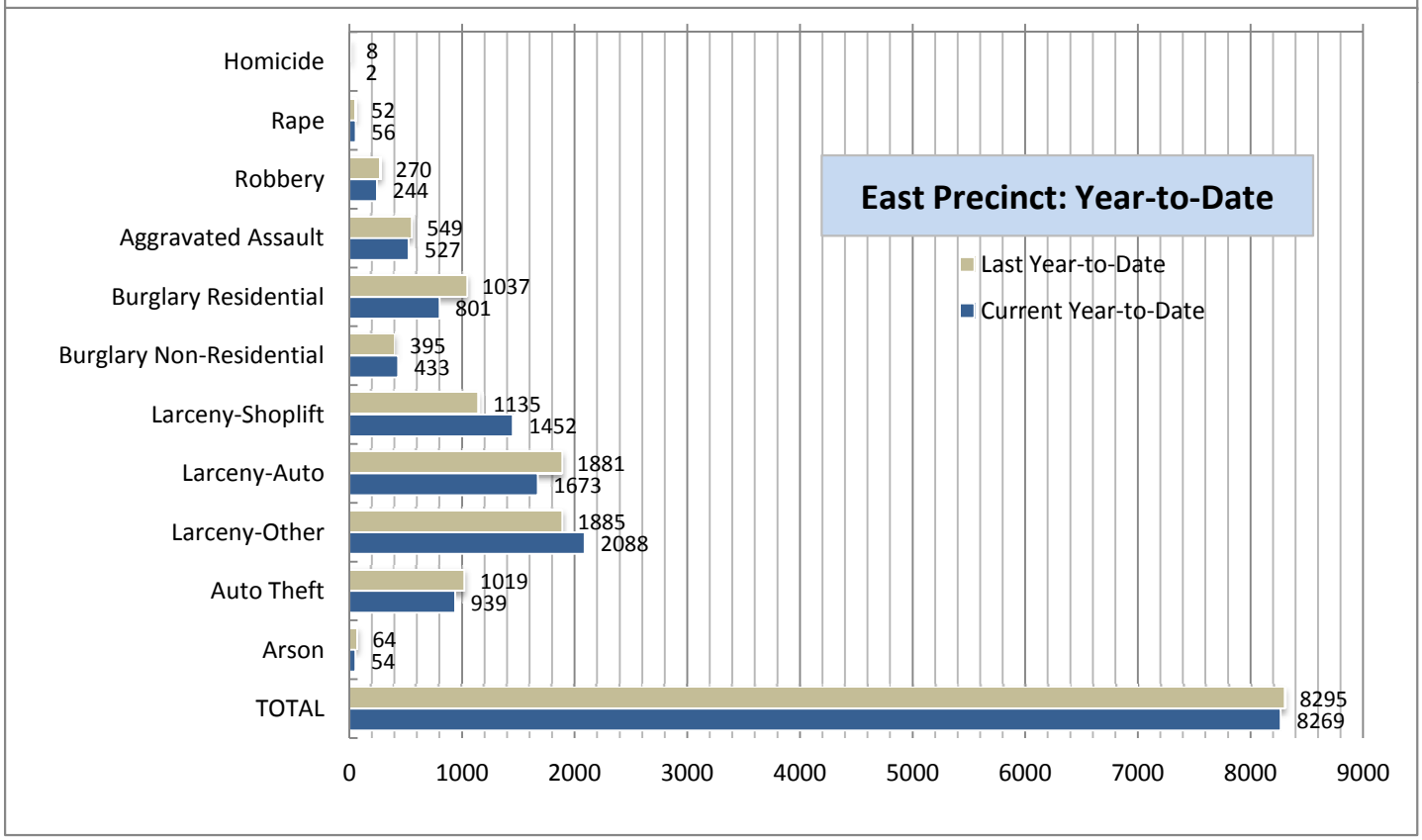

Previous Week: 09-01-13 to 09-07-13
Current Week: 09-08-13 to 09-14-13
Year-to-Date: January 1 to September 14

WEEK NO. 37
CPRPPD

C I T Y O F P O R T L A N D 09/30/2013

P O L I C E B U R E A U

REPORTED PART 1 CRIMES IN NORTH PRECINCT
FOR THE WEEK OF 09-08-2013 THRU 09-14-2013

PT 1 CRIME	PREVIOUS WEEK 09-01-13 09-07-13	CURRENT WEEK 09-08-13 09-14-13	CURRENT YTD DAILY AVG	LAST YTD DAILY AVG	CURRENT YTD TOTAL	LAST YTD TOTAL	# CHG YTD	% CHG YTD
HOMICIDE	0	0	0.02	0.04	6	10	-4	-40%
RAPE	2	1	0.14	0.13	37	34	+3	+9%
ROBBERY	5	9	0.83	0.95	213	245	-32	-13%
AGGR ASLT	7	7	1.60	1.75	410	449	-39	-9%
BURGLARY								
RESIDENT	10	16	2.03	2.42	521	621	-100	-16%
NON-RESDN	17	12	1.44	1.37	369	351	+18	+5%
LARCENY								
SHOPLIFT	28	27	3.48	3.98	895	1024	-129	-13%
FROM AUTO	45	40	6.28	8.48	1613	2179	-566	-26%
OTHER LAR	65	59	7.96	7.26	2045	1865	+180	+10%
AUTO THFT	19	18	3.14	3.09	806	795	+11	+1%
ARSON	0	1	0.15	0.18	39	46	-7	-15%
TOTAL	198	190	27.06	29.65	6954	7619	-665	-9%

INFORMATION SOURCE: PPDS CRIME DATA FILE. REPORT USES 'REPORTED DATE' FOR TIME PLACEMENT OF CRIME. CASES ARE INCLUDED IF THE LOCATION OF OCCURRENCE IS IN NORTH PRECINCT.

YEAR-TO-DATE STATISTICS ARE UPDATED TO INCLUDE THOSE CRIMES WHICH WERE REPORTED SINCE 1/1/13 (OR 1/1/12) BUT WERE NOT PROCESSED UNTIL AFTER THE WEEKLY STATISTICS WERE OBTAINED.

YEAR-TO-DATE DAILY AVERAGE IS THE YTD TOTAL DIVIDED BY THE NUMBER OF DAYS FROM THE BEGINNING OF THE YEAR THRU THE END OF THE CURRENT WEEK.

TOTALS FOR ALL 3 PRECINCTS MAY DIFFER FROM CITY-WIDE TOTALS DUE TO SOME OFFENSES HAVING AN UNKNOWN LOCATION.

'% CHANGE' IS COMPUTED BY THE FORMULA:
(CURRENT YTD TOTAL - LAST YTD TOTAL) / LAST YTD TOTAL X 100

Portland Police Bureau: North Precinct Week 37 Reported Statistics

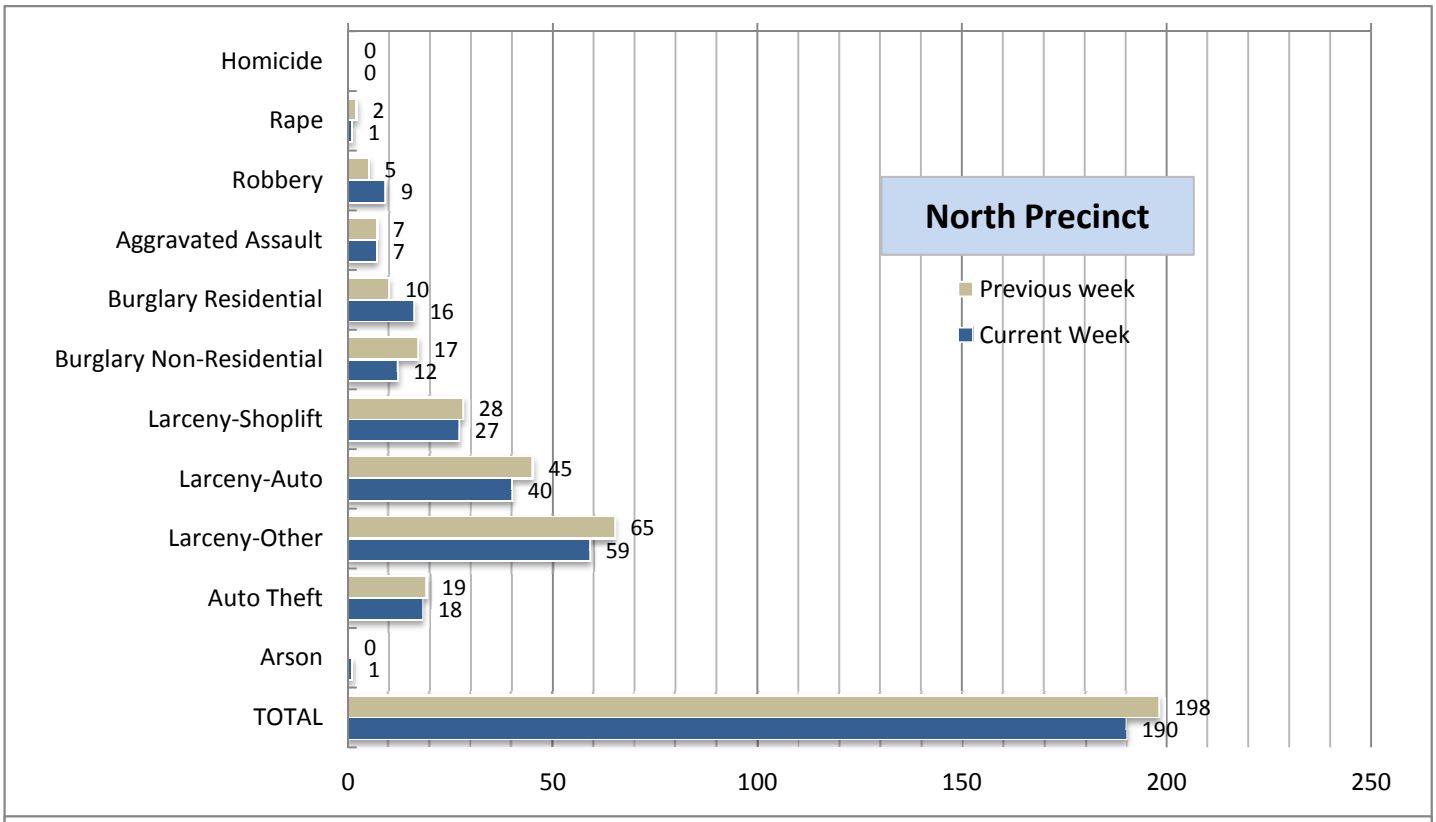

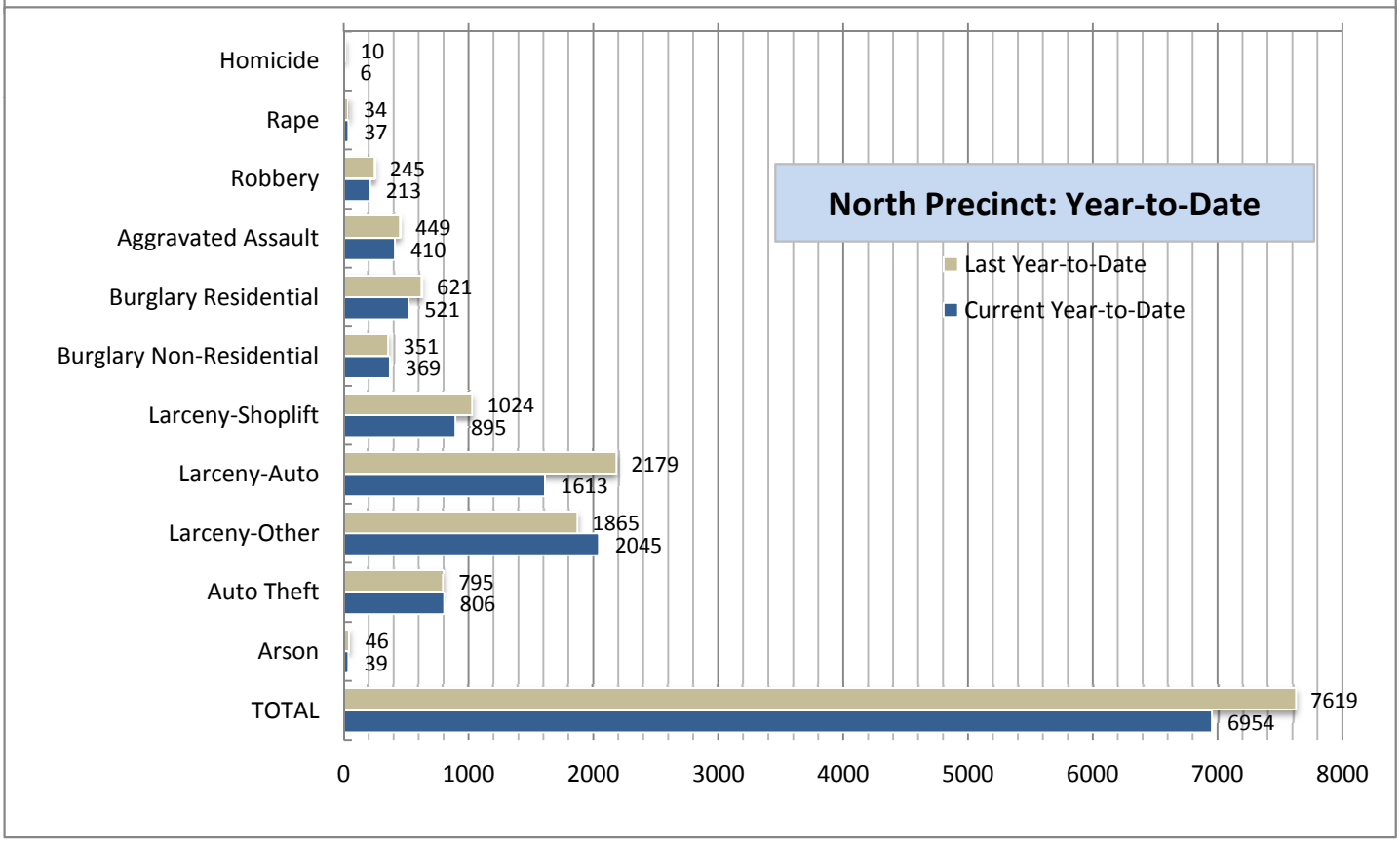

Previous Week: 09-01-13 to 09-07-13
Current Week: 09-08-13 to 09-14-13
Year-to-Date: January 1 to September 14