WEEK NO. 38
CPRPPD

C I T Y O F P O R T L A N D

10/07/2013

P O L I C E B U R E A U

REPORTED PART 1 CRIMES IN PORTLAND
FOR THE WEEK OF 09-15-2013 THRU 09-21-2013

PT 1 CRIME	PREVIOUS WEEK 09-08-13 09-14-13	CURRENT WEEK 09-15-13 09-21-13	CURRENT YTD DAILY AVG	LAST YTD DAILY AVG	CURRENT YTD TOTAL	LAST YTD TOTAL	# CHG YTD	% CHG YTD
MURDER	0	0	0.03	0.08	8	22	-14	-64%
RAPE	5	10	0.63	0.59	166	156	+10	+6%
ROBBERY	22	22	2.48	2.70	654	712	-58	-8%
AGGR ASLT	36	42	4.97	5.32	1313	1405	-92	-7%
BURGLARY								
RESIDENT	40	43	6.45	8.26	1702	2181	-479	-22%
NON-RESDN	33	33	4.60	4.27	1214	1128	+86	+8%
LARCENY								
SHOPLIFT	84	100	11.70	11.01	3089	2906	+183	+6%
FROM AUTO	138	165	21.63	27.02	5709	7133	-1424	-20%
OTHER LAR	225	225	26.77	23.98	7068	6330	+738	+12%
AUTO THFT	53	68	8.84	9.45	2335	2495	-160	-6%
ARSON	2	2	0.47	0.69	124	181	-57	-31%
TOTAL	638	710	88.57	93.37	23382	24649	-1267	-5%

INFORMATION SOURCE: PPDS CRIME DATA FILE. REPORT USES 'REPORTED DATE' FOR TIME PLACEMENT OF CRIME.

YEAR-TO-DATE STATISTICS ARE UPDATED TO INCLUDE THOSE CRIMES WHICH WERE REPORTED SINCE 1/1/13 (OR 1/1/12) BUT WERE NOT PROCESSED UNTIL AFTER THE WEEKLY STATISTICS WERE OBTAINED.

YEAR-TO-DATE DAILY AVERAGE IS THE YTD TOTAL DIVIDED BY THE NUMBER OF DAYS FROM THE BEGINNING OF THE YEAR THRU THE END OF THE CURRENT WEEK.

'% CHANGE' IS COMPUTED BY THE FORMULA:
(CURRENT YTD TOTAL - LAST YTD TOTAL) / LAST YTD TOTAL X 100

PORTLAND POLICE BUREAU
STRATEGIC SERVICES DIVISION
1111 SW 2ND AVE., RM 1552
PORTLAND OR 97204-3232

Portland Police Bureau: Citywide Week 38 Reported Statistics

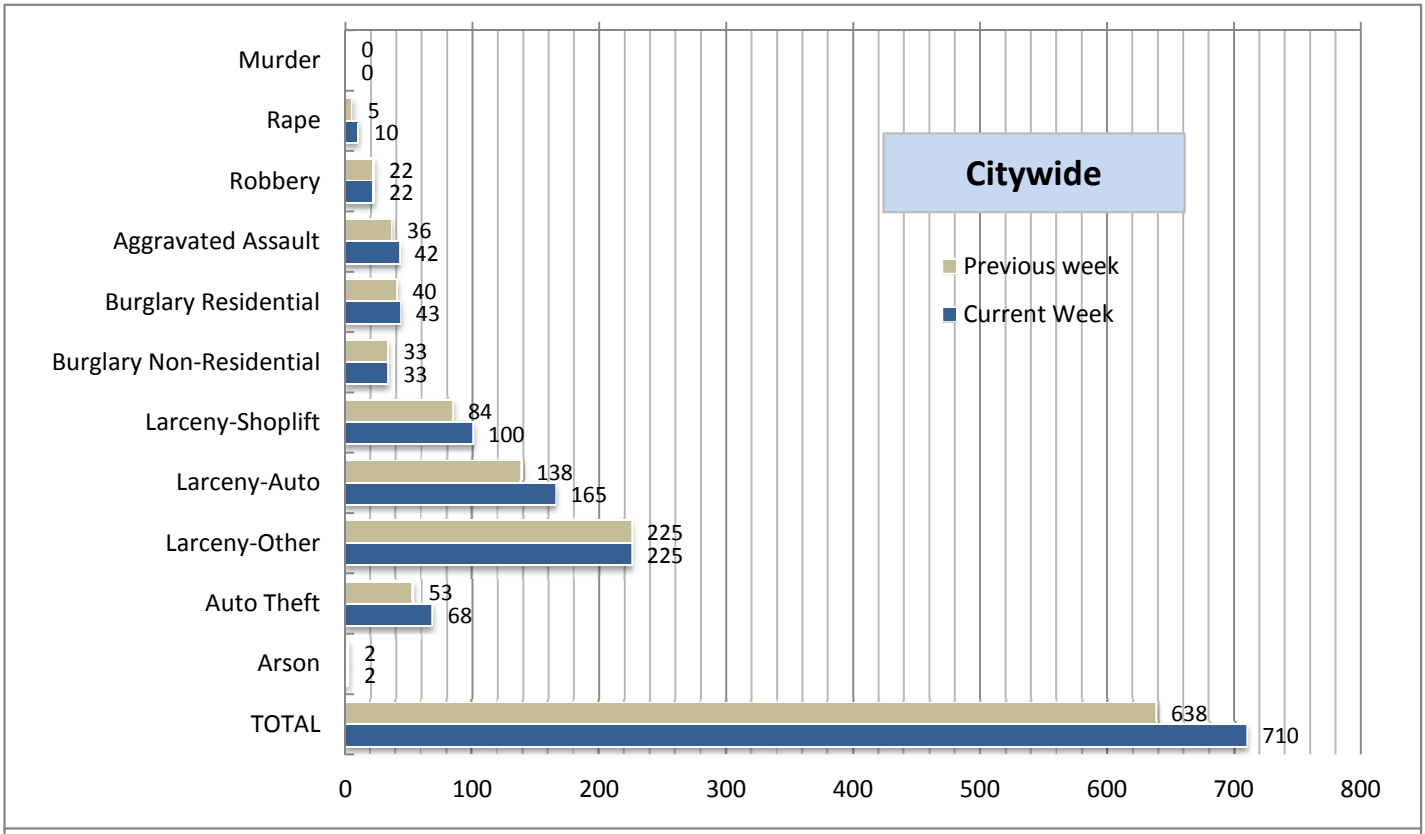

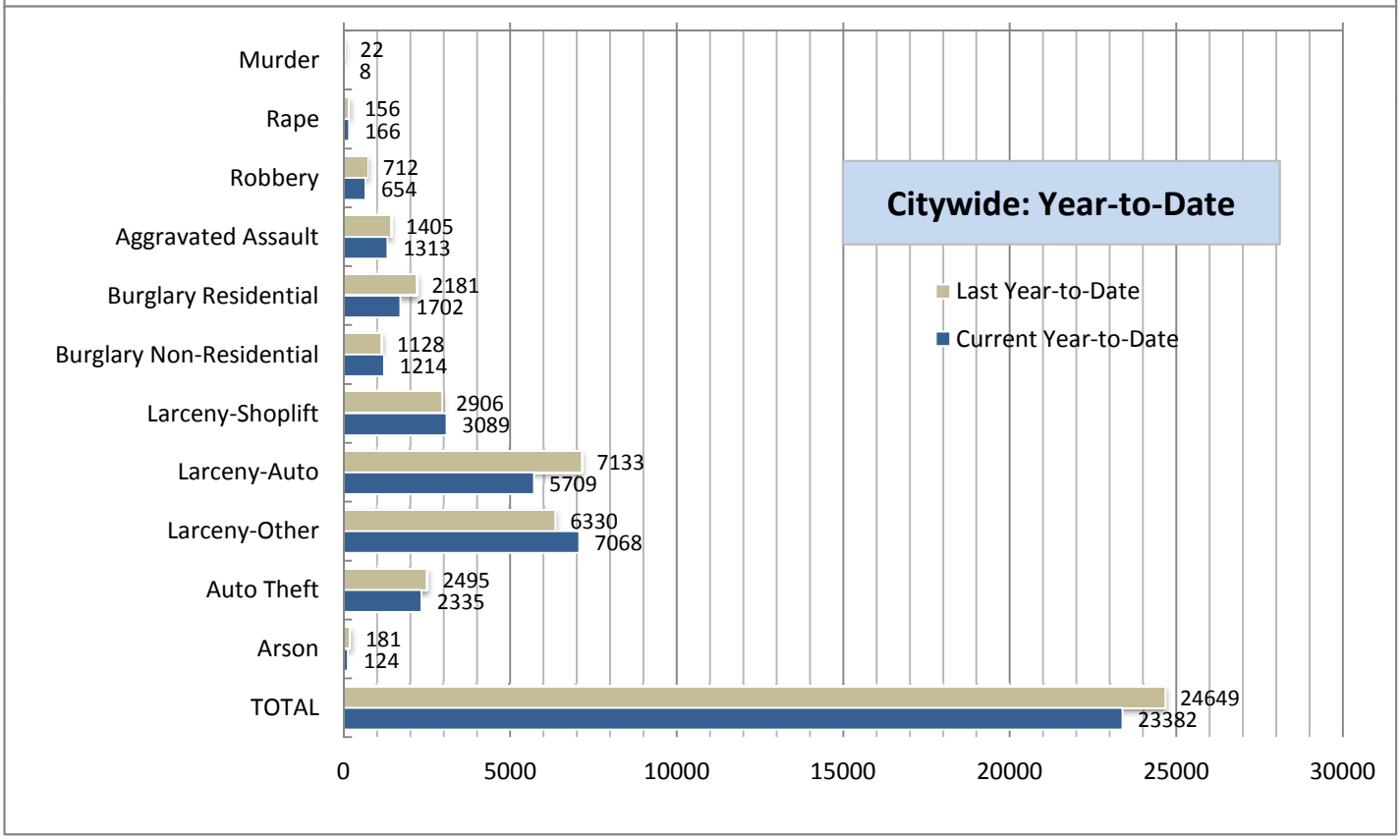

Previous Week: 09-08-13 to 09-14-13
Current Week: 09-15-13 to 09-21-13
Year-to-Date: January 1 to September 21

WEEK NO. 38
CPRPPD

C I T Y O F P O R T L A N D 10/07/2013

P O L I C E B U R E A U

REPORTED PART 1 CRIMES IN CENTRAL PRECINCT
FOR THE WEEK OF 09-15-2013 THRU 09-21-2013

PT 1 CRIME	PREVIOUS WEEK 09-08-13 09-14-13	CURRENT WEEK 09-15-13 09-21-13	CURRENT YTD DAILY AVG	LAST YTD DAILY AVG	CURRENT YTD TOTAL	LAST YTD TOTAL	# CHG YTD	% CHG YTD
HOMICIDE	0	0	0.00	0.02	1	6	-5	-83%
RAPE	1	1	0.15	0.15	39	40	-1	-3%
ROBBERY	7	12	0.64	0.64	168	170	-2	-1%
AGGR ASLT	8	12	1.20	1.32	316	349	-33	-9%
BURGLARY								
RESIDENT	9	9	1.30	1.82	343	481	-138	-29%
NON-RESDN	9	12	1.45	1.36	384	358	+26	+7%
LARCENY								
SHOPLIFT	23	31	2.55	2.63	672	694	-22	-3%
FROM AUTO	57	56	8.22	10.65	2170	2812	-642	-23%
OTHER LAR	100	93	9.94	8.61	2624	2272	+352	+15%
AUTO THFT	9	11	1.96	2.22	518	585	-67	-11%
ARSON	0	1	0.10	0.26	27	69	-42	-61%
TOTAL	223	238	27.51	29.68	7262	7836	-574	-7%

INFORMATION SOURCE: PPDS CRIME DATA FILE. REPORT USES 'REPORTED DATE' FOR TIME PLACEMENT OF CRIME. CASES ARE INCLUDED IF THE LOCATION OF OCCURRENCE IS IN CENTRAL PRECINCT.

YEAR-TO-DATE STATISTICS ARE UPDATED TO INCLUDE THOSE CRIMES WHICH WERE REPORTED SINCE 1/1/13 (OR 1/1/12) BUT WERE NOT PROCESSED UNTIL AFTER THE WEEKLY STATISTICS WERE OBTAINED.

YEAR-TO-DATE DAILY AVERAGE IS THE YTD TOTAL DIVIDED BY THE NUMBER OF DAYS FROM THE BEGINNING OF THE YEAR THRU THE END OF THE CURRENT WEEK.

TOTALS FOR ALL 3 PRECINCTS MAY DIFFER FROM CITY-WIDE TOTALS DUE TO SOME OFFENSES HAVING AN UNKNOWN LOCATION.

'% CHANGE' IS COMPUTED BY THE FORMULA:
(CURRENT YTD TOTAL - LAST YTD TOTAL) / LAST YTD TOTAL X 100

Portland Police Bureau: Central Precinct Week 38 Reported Statistics

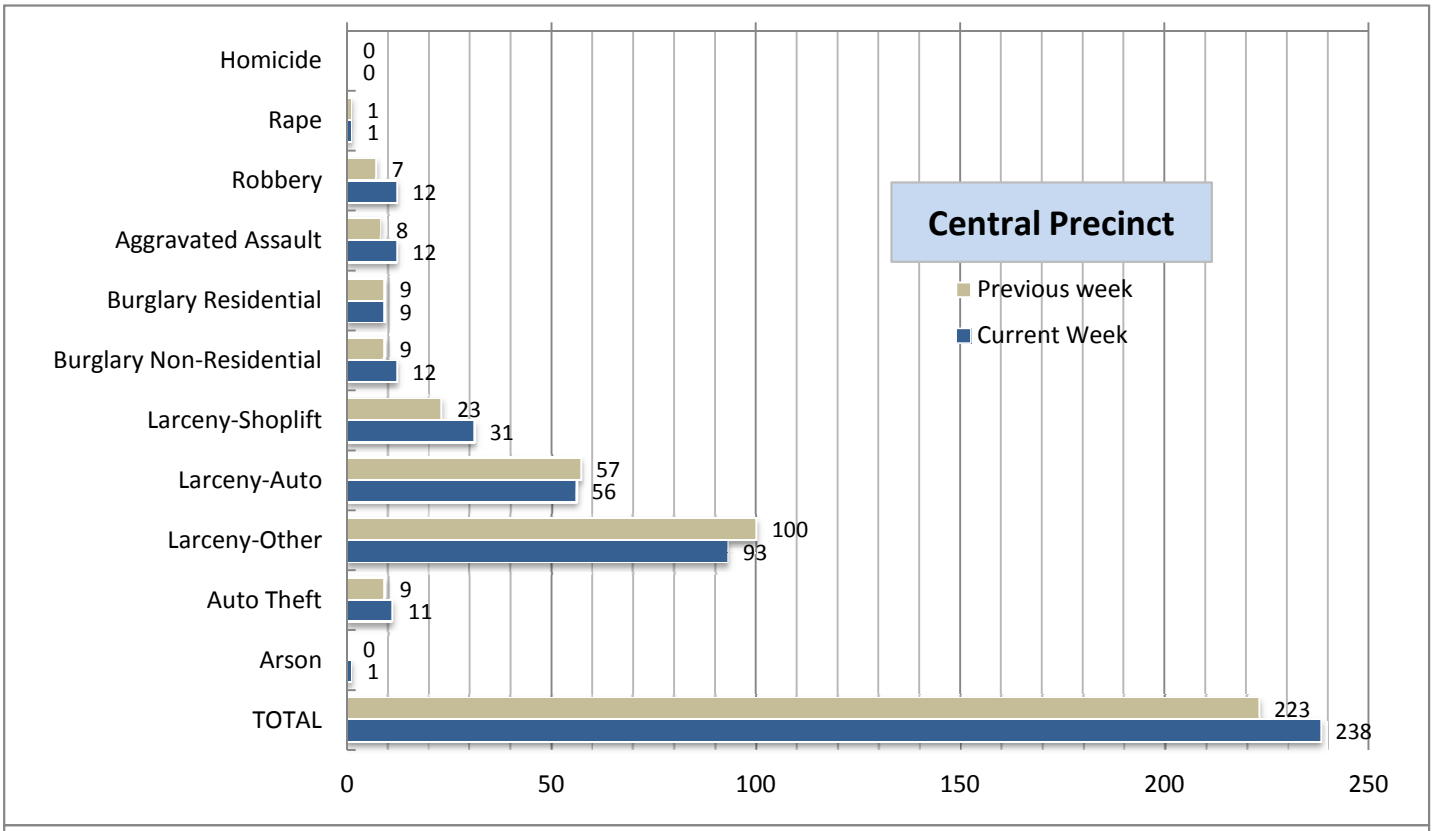

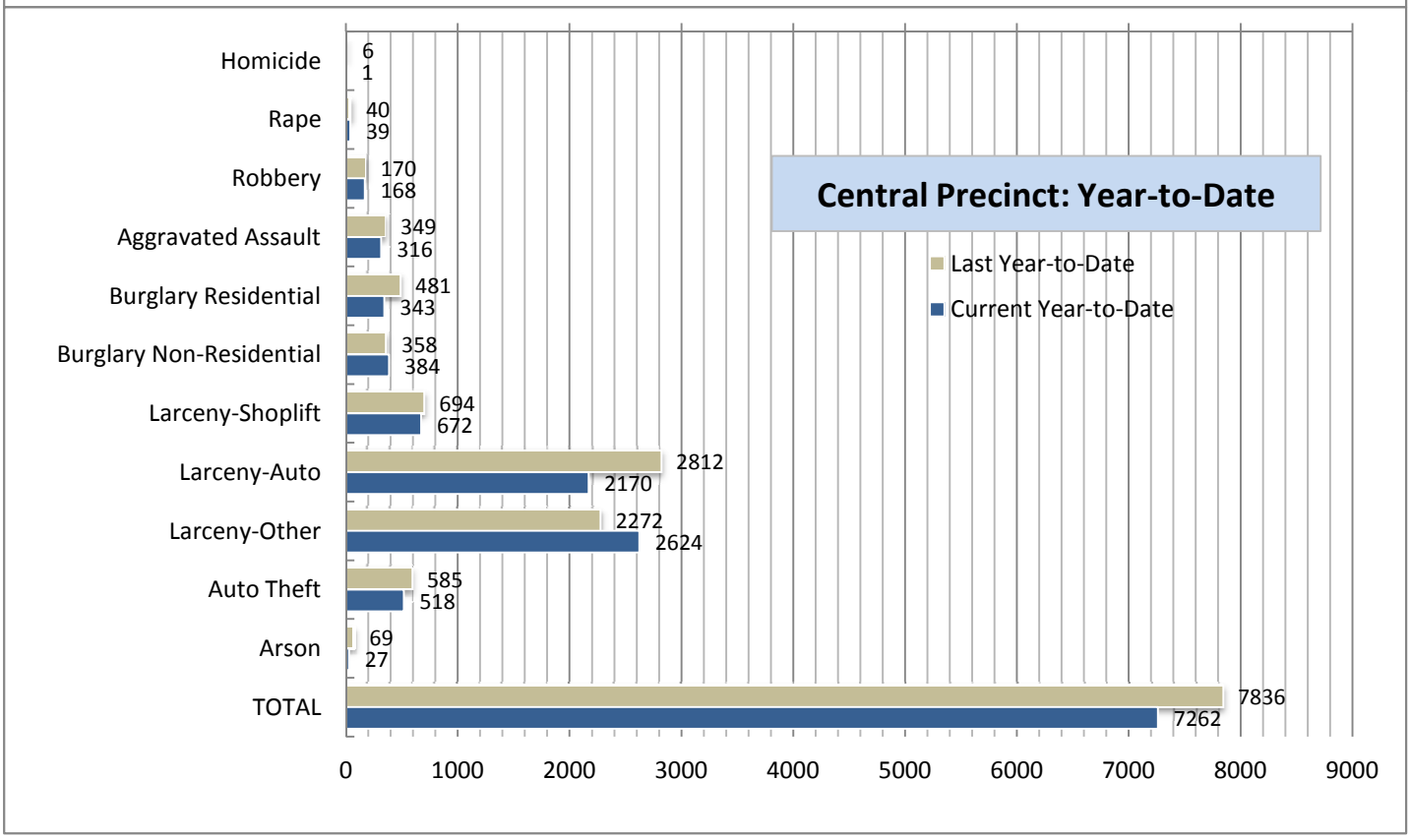

Previous Week: 09-08-13 to 09-14-13
Current Week: 09-15-13 to 09-21-13
Year-to-Date: January 1 to September 21

WEEK NO. 38
CPRPPD

C I T Y O F P O R T L A N D 10/07/2013

P O L I C E B U R E A U

REPORTED PART 1 CRIMES IN EAST PRECINCT
FOR THE WEEK OF 09-15-2013 THRU 09-21-2013

PT 1 CRIME	PREVIOUS WEEK 09-08-13 09-14-13	CURRENT WEEK 09-15-13 09-21-13	CURRENT YTD DAILY AVG	LAST YTD DAILY AVG	CURRENT YTD TOTAL	LAST YTD TOTAL	# CHG YTD	% CHG YTD
HOMICIDE	0	0	0.01	0.03	2	8	-6	-75%
RAPE	1	3	0.22	0.20	59	53	+6	+11%
ROBBERY	4	3	0.94	1.06	247	281	-34	-12%
AGGR ASLT	20	14	2.07	2.13	547	561	-14	-2%
BURGLARY								
RESIDENT	15	16	3.10	4.01	818	1058	-240	-23%
NON-RESDN	12	10	1.68	1.54	443	406	+37	+9%
LARCENY								
SHOPLIFT	34	43	5.66	4.38	1495	1155	+340	+29%
FROM AUTO	39	68	6.60	7.27	1743	1919	-176	-9%
OTHER LAR	55	69	8.19	7.36	2161	1942	+219	+11%
AUTO THFT	26	32	3.68	4.04	971	1067	-96	-9%
ARSON	1	1	0.21	0.25	56	66	-10	-15%
TOTAL	207	259	32.36	32.26	8542	8516	+26	+0%

INFORMATION SOURCE: PPDS CRIME DATA FILE. REPORT USES 'REPORTED DATE' FOR TIME PLACEMENT OF CRIME. CASES ARE INCLUDED IF THE LOCATION OF OCCURRENCE IS IN EAST PRECINCT.

YEAR-TO-DATE STATISTICS ARE UPDATED TO INCLUDE THOSE CRIMES WHICH WERE REPORTED SINCE 1/1/13 (OR 1/1/12) BUT WERE NOT PROCESSED UNTIL AFTER THE WEEKLY STATISTICS WERE OBTAINED.

YEAR-TO-DATE DAILY AVERAGE IS THE YTD TOTAL DIVIDED BY THE NUMBER OF DAYS FROM THE BEGINNING OF THE YEAR THRU THE END OF THE CURRENT WEEK.

TOTALS FOR ALL 3 PRECINCTS MAY DIFFER FROM CITY-WIDE TOTALS DUE TO SOME OFFENSES HAVING AN UNKNOWN LOCATION.

'% CHANGE' IS COMPUTED BY THE FORMULA:
(CURRENT YTD TOTAL - LAST YTD TOTAL) / LAST YTD TOTAL X 100

Portland Police Bureau: East Precinct Week 38 Reported Statistics

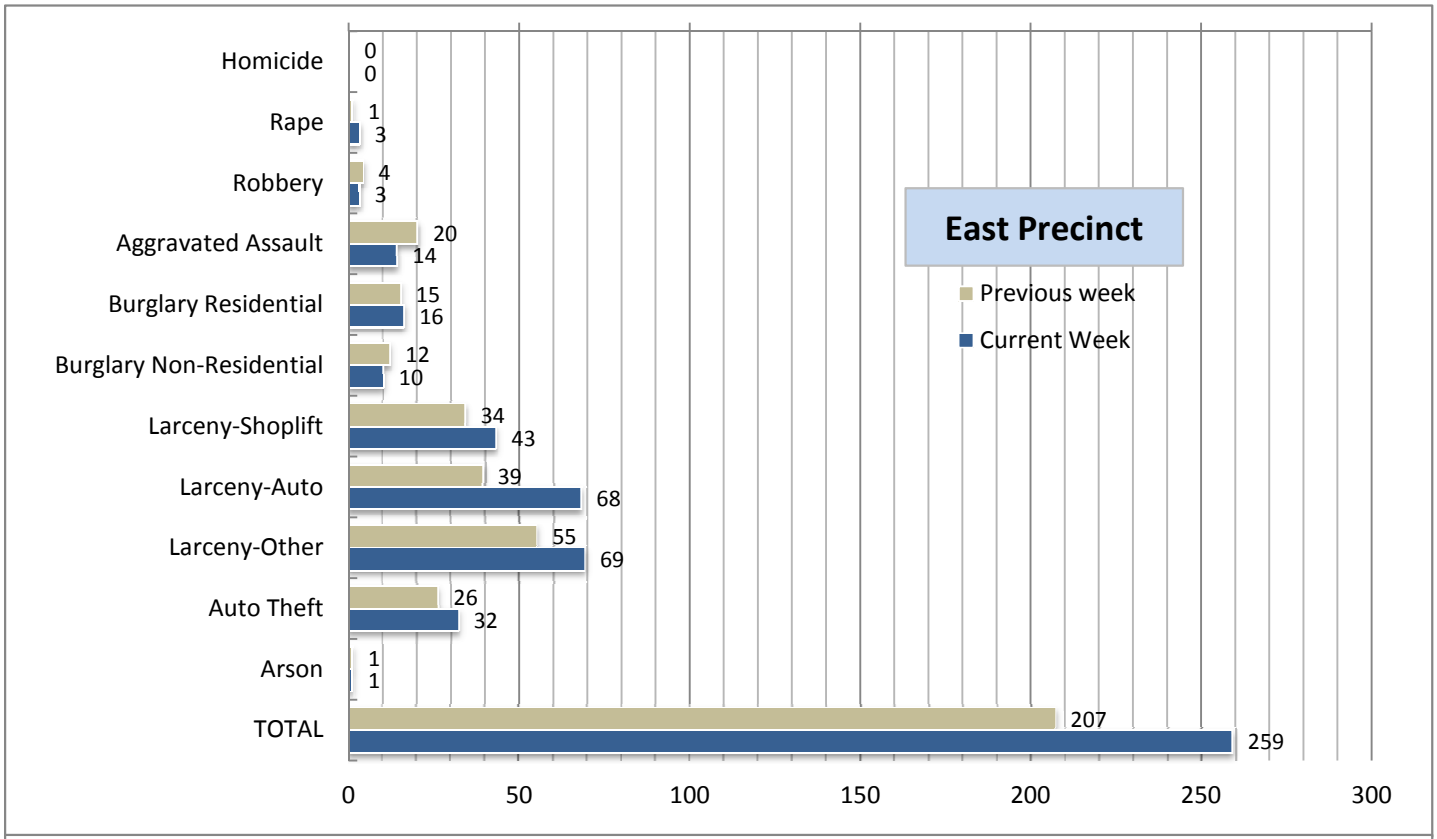

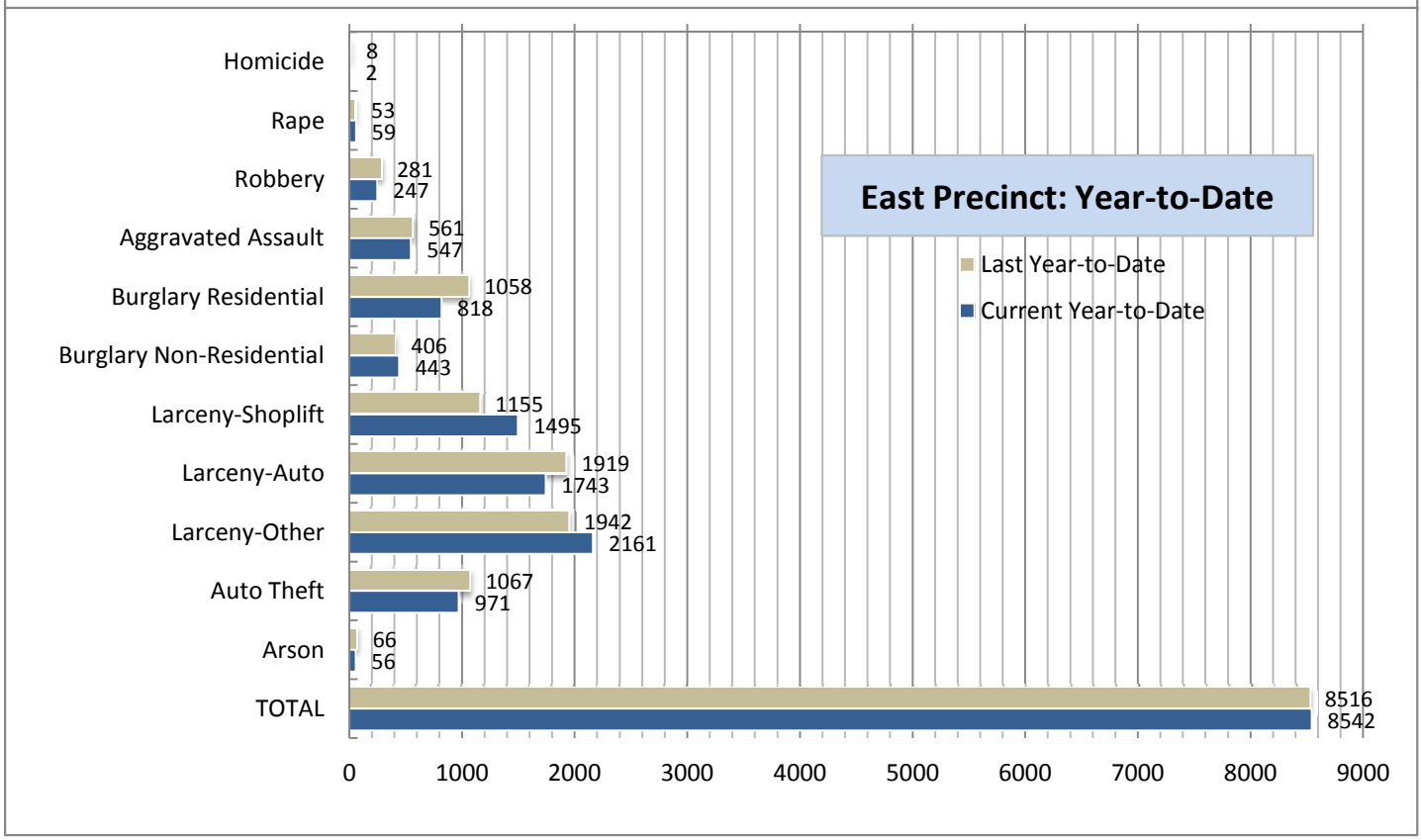

Previous Week: 09-08-13 to 09-14-13
Current Week: 09-15-13 to 09-21-13
Year-to-Date: January 1 to September 21

WEEK NO. 38
CPRPPD

C I T Y O F P O R T L A N D 10/07/2013

P O L I C E B U R E A U

REPORTED PART 1 CRIMES IN NORTH PRECINCT
FOR THE WEEK OF 09-15-2013 THRU 09-21-2013

PT 1 CRIME	PREVIOUS WEEK 09-08-13 09-14-13	CURRENT WEEK 09-15-13 09-21-13	CURRENT YTD DAILY AVG	LAST YTD DAILY AVG	CURRENT YTD TOTAL	LAST YTD TOTAL	# CHG YTD	% CHG YTD
HOMICIDE	0	0	0.02	0.04	6	10	-4	-40%
RAPE	1	4	0.16	0.13	42	34	+8	+24%
ROBBERY	11	5	0.84	0.96	221	253	-32	-13%
AGGR ASLT	7	14	1.61	1.75	424	461	-37	-8%
BURGLARY								
RESIDENT	16	18	2.05	2.41	540	635	-95	-15%
NON-RESDN	12	11	1.44	1.36	380	359	+21	+6%
LARCENY								
SHOPLIFT	27	26	3.49	3.98	921	1052	-131	-12%
FROM AUTO	41	40	6.27	8.52	1655	2249	-594	-26%
OTHER LAR	60	58	7.98	7.33	2106	1935	+171	+9%
AUTO THFT	18	24	3.14	3.13	830	827	+3	+0%
ARSON	1	0	0.15	0.17	39	46	-7	-15%
TOTAL	194	200	27.14	29.78	7164	7861	-697	-9%

INFORMATION SOURCE: PPDS CRIME DATA FILE. REPORT USES 'REPORTED DATE' FOR TIME PLACEMENT OF CRIME. CASES ARE INCLUDED IF THE LOCATION OF OCCURRENCE IS IN NORTH PRECINCT.

YEAR-TO-DATE STATISTICS ARE UPDATED TO INCLUDE THOSE CRIMES WHICH WERE REPORTED SINCE 1/1/13 (OR 1/1/12) BUT WERE NOT PROCESSED UNTIL AFTER THE WEEKLY STATISTICS WERE OBTAINED.

YEAR-TO-DATE DAILY AVERAGE IS THE YTD TOTAL DIVIDED BY THE NUMBER OF DAYS FROM THE BEGINNING OF THE YEAR THRU THE END OF THE CURRENT WEEK.

TOTALS FOR ALL 3 PRECINCTS MAY DIFFER FROM CITY-WIDE TOTALS DUE TO SOME OFFENSES HAVING AN UNKNOWN LOCATION.

'% CHANGE' IS COMPUTED BY THE FORMULA:
(CURRENT YTD TOTAL - LAST YTD TOTAL) / LAST YTD TOTAL X 100

Portland Police Bureau: North Precinct Week 38 Reported Statistics

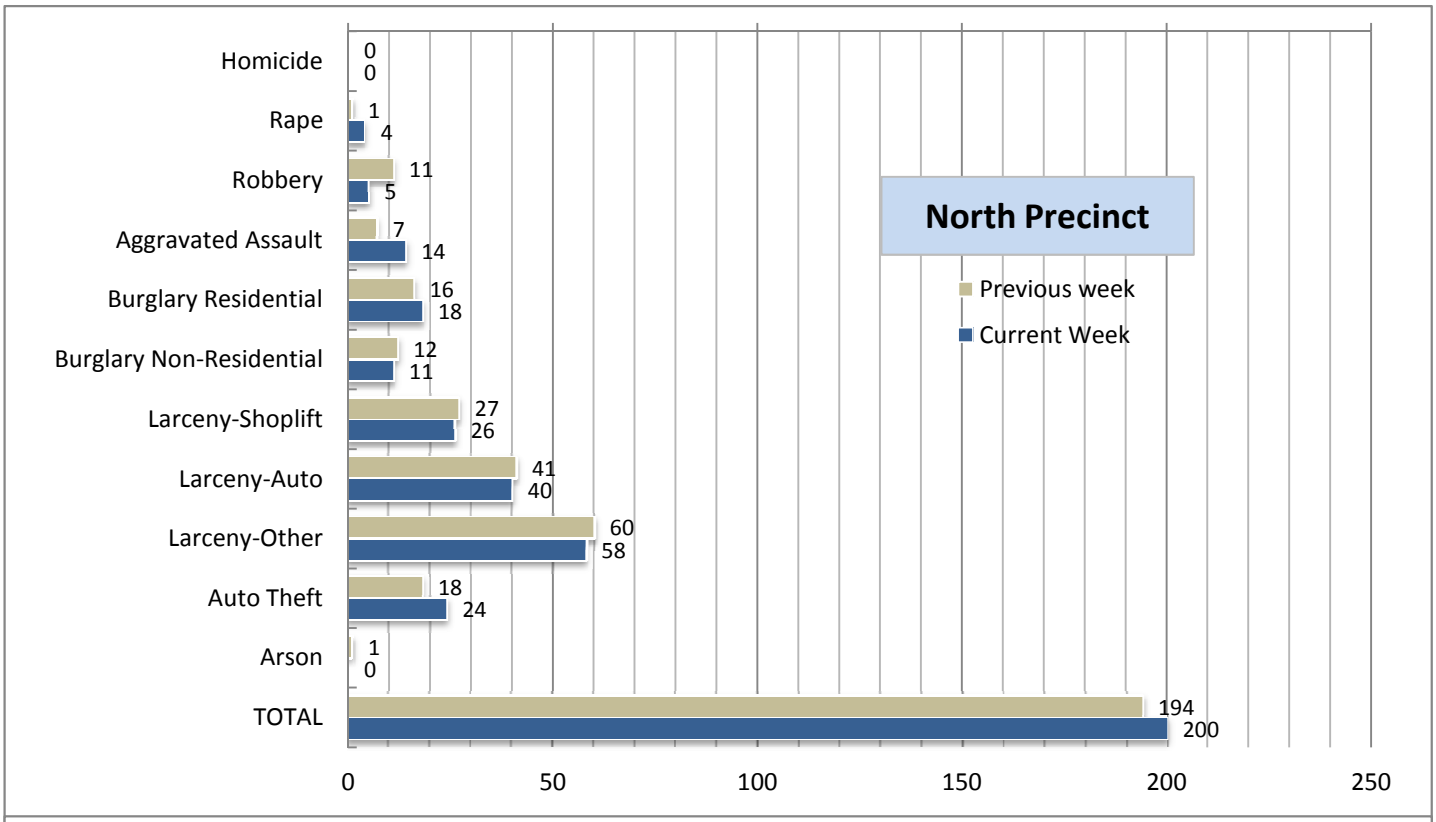

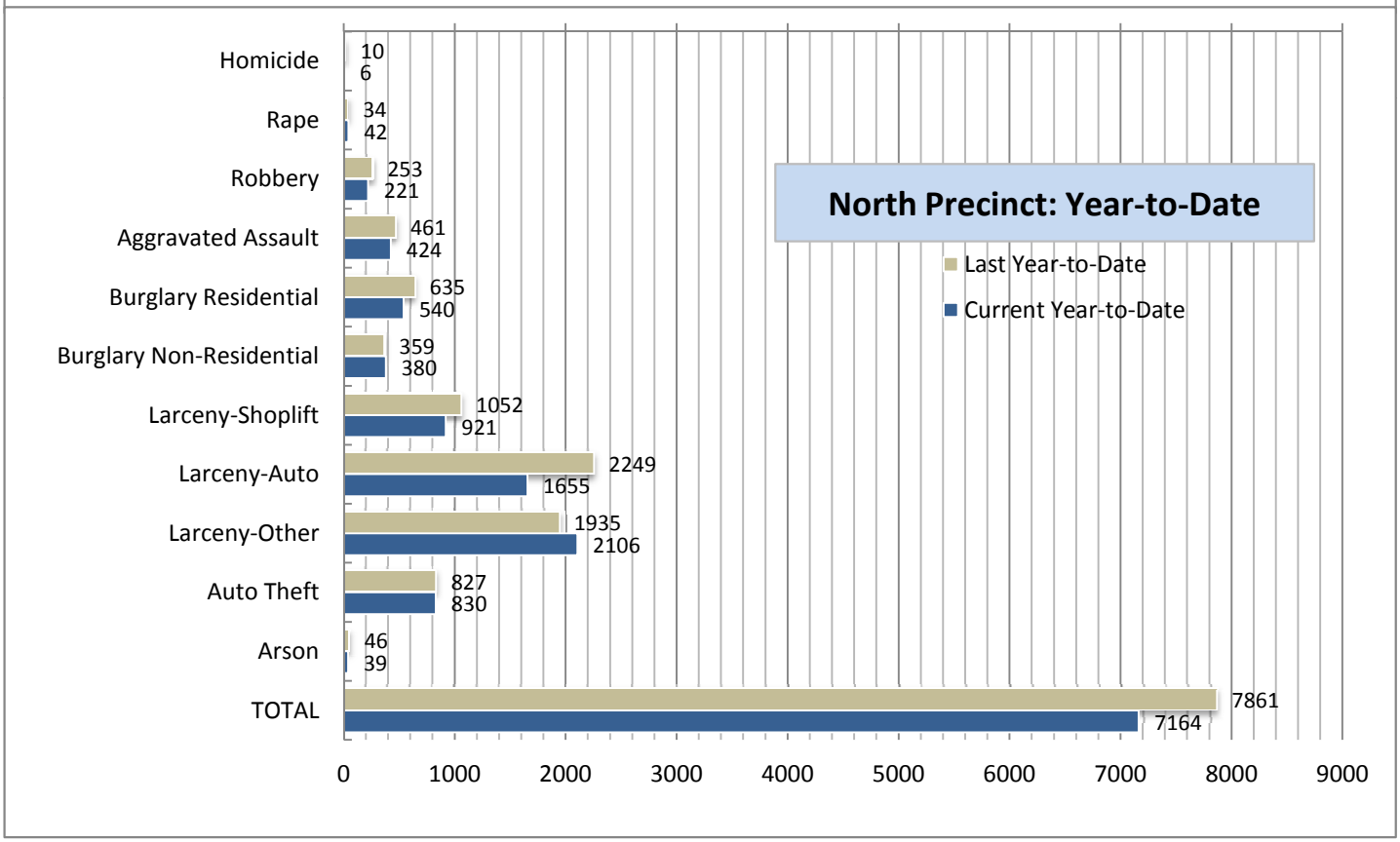

Previous Week: 09-08-13 to 09-14-13
Current Week: 09-15-13 to 09-21-13
Year-to-Date: January 1 to September 21